
# Penalty Charge Notices (PCN)

LOKBAY	Penalty Charge Notice (PC No Traffs Management AZ 2064, s. Ts. Col. Edit 2 Zalicing Contraventions (Edit) Signard General Reg 2 of Distancement of Parting Contraventions (Crist Impresentations and Appeals Regulations 2007)	rooners desires 2017	By Automated 24 hour Telephone Line: 03004560506 - for debitteredit card payments.  By Internet: the Tortay Council website www.torbay.gov.uk/cpe and pay by debit/oredit card.  Debit cards accepted: VISA, MASTERCARD, SWITCH, SOLO, MAESTRO.  By Post: make your cheque or postula crider paysible to Torbay Council and to evoid error wite the PCN Number shown overfued on the reverse of the cheque. Complete the payment slip and attach it to your cheque or postule order and send it to Exchequer Services, Torbay Council, Town Hall, Torquey TO1 3DR, Please send a SAE if you require a receipt. Allow 2 working days for 1st cleas post and 5 working days for 2nd.  All Postel Payments must be sent to: Exchequer Services, Torbay Council, Town Hall, Casille Dircus, Torquey TO1 3DR.  If you believe that the Penalty should not be paid and witsh to challenge this PCN
			<ul> <li>Internet visit the Torbay Council website at www.torbay.gov.uk/appeal and complete an on-line challenge form.</li> </ul>
			Please quote your PCN Number, the vehicle registration and your address in all contacts.
			Details of the Council's policy and approach to challenges can be found at www.torbay.gov.uk/cpe. All cases will be considered on their individual circumstances. If you challenge this PCN within 14 days and the challenge is rejected the Council will usually re-offer the 14 day discount period.
- /		- 1	IF THE PENALTY CHARGE IS NOT PAID OR CHALLENGED
V .			If the Penalty Charge is not paid on or before the end of the 2B day period as specified on the front of this notice or successfully challenged the Council may serve a notice to owner (NIO) on the owner of the vehicle requiring payment of the Penalty Charge. The owner can their make representations to the Council and may appeal to an independent adjudicator if those representations are rejected. The NIO will contain instructions for doing this. All representations received prior to a notice to owner will be considered. If you challenge this PCN but the Council Issues a NIO anyway, the owner must follow the instructions on the NIO.
			Further information about Givil Parking Enforcement (including PCNs and NtOs) is available online at www.paircl-uk.info and also in the Parking Appeals Leaflet available from the Council and at www.torbay.gov.uk/cpe.
The Civil Enforcement Office	How to pay. How to challenge this PC What happens if no payment is made, VILL ENFORCEMENT OFFICER of is not authorized to cavagil this notice		Torbay Council (TC) is responsible as a "data controller" for any personal deta that we hold about you. We will ensure that any personal data we process is done so in line with our Deta Protection Policy and in line with your rights under data protection legislation. We will share your information with the DVLA for the purposes of obtaining vehicle ownership, or with enforcement agencies to recover outstanding amounts relating to the PCN. Further information about your rights and how you can axercise these along with information about how we process your personal data is available on our website! www.latracy.gov.uv/council/information-and-data?
The state of the same of the s	ment Slip Detach	lor's	Detach here Detach here
			Please complete details below before returning this slip with your payment.
			Name: MtMrsMssMs/Oher
			Address:
			Postcodo
		1. 12	



# Paper Parking Permits





Sample




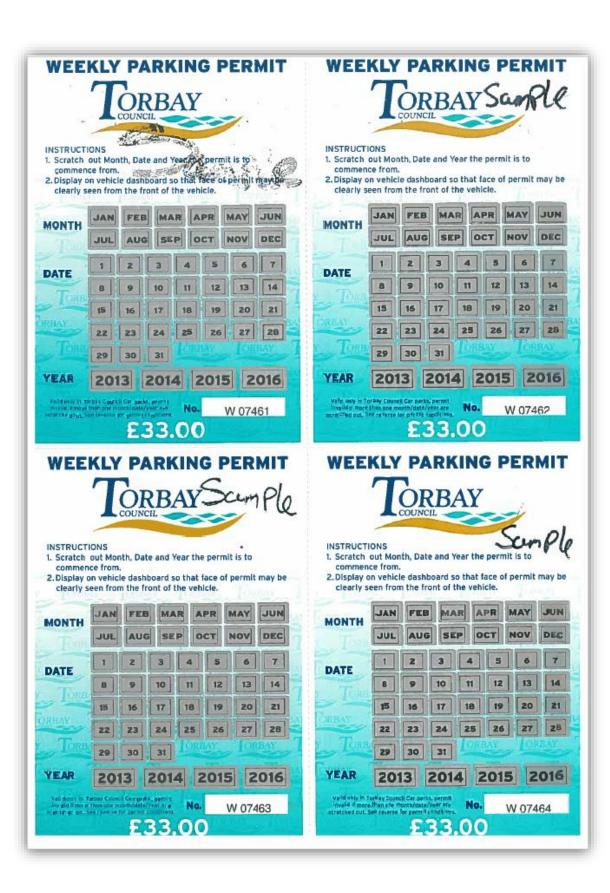


# 5 ample



# Scratch-card Parking Permits





#### INSTRUCTIONS

- IN SECULIONS
  With a coin scratch out the date, month and year that you want the permit to start from, the permit will be valid for 7 days commoncing with the date you have scratched out. The permit will expire at 10am on the 8th day.
  2) Display the completed permit by placing the permit in clear view on the db shboard with the scratched off panels facing upwards.

#### CONDITIONS OF USE

- The permit must be clearly displayed in accordance with the above instructions.
- 2) The permit is invalid if more than one date/month/year are scratched out.
- 3) This permit does not guarantee the holder a space, nor does it render Torbay Cound I subject to any liability in respect of theft of or damage to any vehicle in a parking place, or the contents or fittings of any such vehicle.
- 4) The permit holder must ensure their vehicle is positioned wholly within the
- :5) This permit allows the user to park in all of Torbay Council's pay and display car parks for the maximum stay permitted for permit holders
- 6) The instructions of Civil Enforcement Officers/Parking Services staff relevant signs within the car parks must be compiled with at all times, this may include limited parking periods.
- 7) This permit is not valid for use in any of Torbay Council's on street pay and
- 8) No refunds can be given under any circumstances.
- 9) This permit is issued by or on behalf of Torbay Council and cannot be resold for greater than face value.

Failure to adhere to any of these conditions may result in the issue of a Penalty Charge Notice. A full copy of Torbay Council's OH Street Parking Places Order is available from Parking Services or at www.torbay.gov.uk/parking

#### INSTRUCTIONS

- IN With a coin scratch out the date, manth and year that you want the permit to start from, the permit will be valid for 7 days commencing with the date you have scratched out. The permit will expire at 10am on the 8th day.
  2) DisplayAhe completed permit by placing the permit in clear view on the dashboard with the scratched off panels facing upwards.

#### CONDITIONS OF USE

- The Permit must be clearly displayed in accordance with the above instructions.
- The permit is invalid if more than one date/month/year are scratched out.
- 3) This permit does not quarantee the holder a space, nor does it render Torbay Council subject to any liability in respect of theft of or damage to any vehicle in a parking place, or the contents or fittings of any such vehicle.
- 4) The permit holder must ensure their vehicle is positioned wholly within the
- 5) This permit allows the user to park in all of Torbay Council's pay and display car parks for the maximum Stay permitted for permit holders
- 6) The instructions of Civil Enforcement Officers/Parking Services staff relevant signs within the car parks must be compiled with at all times, this may include limited parking periods.
- 7) This permit is not valid for use in any of Torbay Council's on street pay and display parking places.
- 8) No refunds can be given under any sircumstances.
- 9) This permit is issued by or on behalf of Torbay Council and cannot be resold for greater than face value

Failure to adhere to any of these conditions may result in the issue of a Penalty Charge Notice. A full copy of Torbay Council's Off Street Parking Places Order is available from Parking Services or at www.torbay.gov.uk/parking

#### INSTRUCTIONS

- 1) With a coln scratch out the date, month and year that you want the permit to start from, the permit will be valid for 7 days commencing with the date you have scratched out. The permit will expire at 10am on the 8th day.
  2) Display the completed permit by placing the permit in clear view on the dashboard with the scratched off panels facing upwards.

#### CONDITIONS OF USE

- The permit must be clearly displayed in accordance with the above instructions.
- 2) The permit is invalid if more than one date/month/year are scratched out.
- 3) This permit does not guarantee the holder a space, nor does it render Torbay Council subject to any liability in respect of theft of or damage to any vehicle in a parking place, or the contents or fittings of any such vehicle.
- 4) The permit holder must ensure their vehicle is positioned wholly within the
- 5) This permit allows the user to park in all of Torbay Council's pay and display car parks for the maximum stay permitted for permit holders
- 6) The instructions of Civil Enforcement Officers/Parking Services staff relevant signs within the car parks must be compiled with at all times, this may include limited parking periods.
- 7) This permit is not valid for use in any of Torbay Council's on street pay and display parking places.
- B) No refunds can be given under any circumstances.
- 9) This permit is issued by or on behalf of Torbay Council and cannot be resold for greater than face value.

Fallure to adhere to any of these conditions may result in the issue of a Penalty Charge Notice. A full copy of Torbay Council's Off Street Parking Places Order is available from Parking Services or at www.torbay.gov.uk/parking

#### INSTRUCTIONS

- 1) With a coin scratch out the date, month and year that you want the permit to start from, the permit will be valid for 7 days commencing with the date you have scratched out. The permit will expire at 10am on the 8th day.

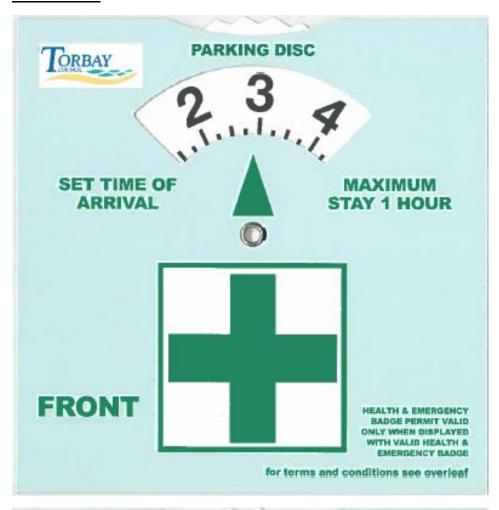
  2) Display the completed permit by placing the permit in clear view on the dashboard with the scratched off panels facing upwards.

#### CONDITIONS OF USE

- The permit must be clearly displayed in accordance with the above instructions.
- The permit is invalid if more than one date/month/year are scratched out.
- 3) This permit does not guarantee the holder a space, nor does it render Torbay Council subject to any liability in respect of theft of or damage to any vehicle in a parking place, or the contents or fittings of any such vehicle.
- 4) The permit holder must ensure their vehicle is positioned wholly within the
- .5) This permit allows the user to park in all of Torbay Council's pay and display car parks for the maximum stay permitted for permit holders
- 6) The instructions of Civil Enforcement Officers/Parking Services staff relevant signs within the car parks must be compiled with at all times, this may include limited parking periods.
- 7) This permit is not valid for use in any of Torbay Council's on street pay and display parking places.
- B) No refunds can be given under any circumstances.
- 9) This permit is issued by or on behalf of Torbay Council and cannot be resold for greater than face value

Failure to adhere to any of these conditions may result in the Issue of a Penalty Charge Notice. A full copy of Torbay Council's Off Street Parking Places Order is available from Parking Services or at www.torbay.gov.uk/parking

## Time Clocks



### TERMS AND CONDITIONS FOR THE USE OF THIS DISC

- The disc must be displayed with the Health & Emergency Badge issued to your vehicle in the front windscreen passenger side.
- The front of the disc showing time of arrival must be clearly visible to Civil Enforcement Officers in the front windscreen.
- The disc allows you to park your vehicle on a yellow line restriction for a maximum of 1 hour and to overstay in a limited waking bay for up to 1 hour.
- The Badge and Disc may only be used whilst attending to patients at the patient's residence only and MUST NOT be used outside of your employer's office/base.



- 5. You must not park on or in any of the following: Disabled bays, taxi ranks, bus stops or lanes, cycle lanes, zig-zag markings, pedestrian crossing points, on street pay and display bays, car parks, school entrances, suspended in parking areas as indicated by suspension signs and/or waiting cones, where loading bans are indicated by either a single or double kerb marking and time plate.
- You should not park where you may cause a danger to others e.g. near a bend, brow of a hill or close to a junction or a driveway.
- Civil Enforcement Officers or Police Officers may ask you to move your vehicle if it is considered to be causing an obstruction or a potential hazard to the safety of others.
- Incorrect display or failure to display the disc may result in the Issue of a Parking Penalty Charge Notice.
- Improper use of the badge and disc may result in the Council exercising its right to suspend or withdraw the badge and disc from users/organisations.
- 10. The Council reserve the right to amend the badge scheme as appropriate at any time.

